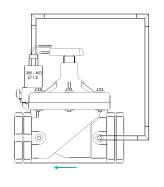
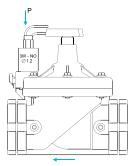
# **ELECTRIC/HYDRAULIC VALVES** | GEM & G75

G75-S | 3 Way Integral solenoid pilot control 3/4" - 2" NC









Upstream pilot control

External pilot control

Upstream pilot control

External pilot control

#### **Technical Data**

	Solenoid	Supplied with 3W NO 1.2mm G75 operator						
	Accombly	Upstream pilot control valve is supplied with						
	Assembly	finger filter and accessories						

 $<sup>\</sup>bullet$  For technical information, refer to G75-S | Electric 3/4" - 2" 2 Way NC

## Coil resistance vs input voltage range

Resistance [Ω]	Suitable input voltage range [V]						
4	6 - 9						
9	12 - 14						
12	14 - 16						
23	18 - 21						


### **How to Order**

G75-S	- PORT		FUNCTION		MANUAL OVERRIDE		FLOW CONTROL		VOLTAGE (3)		WIRES	
	3/4" BSPT	50	External pilot	4	None	0	with	5	24V AC	1	two	null
	3/4" NPT	51	Upstream pilot	4H	Plastic	1	without (1)	6	24V AC w/out Diode	1R	three (2)	а
	1" BSPT	60			Handle (2)	2			12 V AC	3		
	1" NPT	61							12 V DC	4		
	1-1/2" BSPT	70							24V DC	5		
	1-1/2" NPT	71							23Ω	6		
	2" BSPT	80							4Ω	В		
	2" NPT	81							9Ω	С		
									12Ω	D		

Example: G75-S-704151

G75 1-1/2" BSPT, external pilot, plastic manual override,

with flow control, 24V AC, two wires



(1) For 3/4", 1" valves only

(2) For Latch only

(3) For Latch: Refer to coil resistance vs input voltage table

<sup>\*</sup> To order valves manufactured according to your specific requirements, please contact our technical sales department

